

### **VR**

Single needle embroidery machine with free-arm embroidery and free-motion sewing capability.

- Large 200 x 200mm (8" x 8") embroidery area
- Up to 1000 stitches per minute
- Automatic needle threading
- Free-motion sewing
- Thread colour sorting





# The VR is our first single needle embroidery machine with free-arm embroidery

The VR is a completely new concept in embroidery. For the first time, hobbyists and enthusiasts can buy a machine that combines commercial features and functionality with easy-to-use technology and advanced levels of customisation; all in the comfort of your own home.

Take on large projects using the 200  $\times$  200mm (8"  $\times$  8") embroidery area, giving you the creative space to design without limits.

The thread colour sorting function allows fewer colour changes which can significantly reduce the time taken to complete a multi-colour embroidery.

Our new concept machine brings all the features of a small enterprise machine into your craft room.

#### **Key features**

- Easy access to bobbin
- Large embroidery area
- Free-arm embroidery
- LED needle position pointer
- 3 year warranty
- Free-motion sewing capability included





## Advancing creativity

The VR gives you the tools to unlock your embroidery potential. Its unrivalled combination of features and functionality allows you to truly unleash your creativity, bringing increased levels of efficiency and individuality to your work.

The smooth VR delivers up to 1000 stitches per minute with zero compromise on quality. The 200 x 200mm (8" x 8") embroidery area allows you to take on large and complex designs in confidence, without the need to re-hoop.

The LED pointer helps you achieve perfect needle placement, showing exactly where the needle will drop.

Tackle different projects with a range of frame choices as standard, including portrait and landscape options.

And what better way to appreciate your stitch work and colours than under a crisp, natural, full spectrum LED light.

Thread colour sorting means you'll make fewer colour changes, and when you do, it'll be quicker and more efficient than other single needle machines.

More creation, less work - the bobbin sensor will tell you when the thread is broken or has run out. While anytime access lets you change the lower bobbin without removing your project.




Cap frame shown is an additional purchase.







- 200 x 200mm (8" x 8") embroidery area allows you to create large designs without the need to re-hoop
- Send your own designs to the machine from either a memory stick or your computer, using the two USB ports. Then use the large 7", 260,000 colour LCD touch screen to mirror, rotate, resize and add multiple lines of text quickly and easily.
- The thread colour sorting can minimise the number of colour changes in multi-colour designs reducing embroidery time
- See exactly where the needle wi drop and adjust the position accurately with the LED needle pointer.





## 305 built-in designs, infinite possibilities

The VR gives you out-of-the-box access to 305 built-in patterns including Vintage, Trendy and Floral Alphabet designs. Enjoy personalizing your projects with 20 built-in fonts and scroll through thread charts from leading thread manufacturers - simply choose the brand and the matching colour will be displayed.

Import your own designs through the two USB ports, allowing you to upload from a memory stick or a connected computer.

Then use the large 7" colour LCD touchscreen display to mirror, rotate, resize, recolour and add multiple line lettering.

Add personal touches to items such as towels, beach bags, work clothes, sports kits and much more.

The VR gives your work a professional finish with a personal touch, allowing you the creative freedom to put your own individual designs and flare on any material.

- We listened to the embroidery community and gave the VR the popular 200 x 200mm (8" x 8") embroidery area - great for larger projects, quilting and lacing.
- Choose from 20 built-in fonts, including Cyrillic.









#### Needle threader

Push-button needle threader makes it quick and easy to get started on your next design. Simply follow the thread guide and press the button to thread the needle.

#### Built-in learning support

The on-screen guides take you through setup and basic operation to help you get the most from your VR.

#### Upper and lower thread sensors

Upper and lower thread sensors alert you when a thread is broken or has run out.

#### Multiple frame sizes

Enjoy a range of frame types and sizes, including tubular for T-shirts and towels, etc.

Large frame for quilts, small portrait and landscape frames - perfect for vertical and horizontal pockets.







## Enjoy free-motion sewing and quilting











- With the included free-motion embroidery kit, the VR can easily be embroidery machine
- Add free-motion stippling to guilts to achieve a personal finish
- Create your own free-motion sewing designs and artwork
- Adding free-motion to large projects or quilts is easy as movement is not sewing machines
- The included large wide table supports the fabric while stitching and gives you a huge area to work on
- Set various vertical needle drop positions to suit the project or the way you like to free-motion embroider
- Easily adjust the maximum sewing speed using the on-screen speed adjustment, and also programme in and save two speed settings on-screen
- keep your concentration and both
- Using the included free-motion grip for smooth, free-motion embroidery











## A professional finish with a personal touch

Unlock your individuality and true embroidery potential with professional functionality in your own home - introducing the VR.









#### Features and functions



#### **USB** ports

Insert a USB memory stick or connect directly to your PC to send embroidery designs to the VR.



#### 305 built-in patterns

Wide variety of built-in designs including Greek and floral alphabets, decorative and quilt patterns.



## Large embroidery area 200 x 200mm (8" x 8")

Create large embroidery designs with no need to re-hoop.



#### 20 built-in fonts

A wide range of built-in fonts to personalise vour projects.



#### Large colour LCD touch screen

Easily edit and adjust embroidery designs add lettering and re-size from the touch



#### **Thread colour sorting**

Adjust the order in which multi-colour embroidery designs are stitched - reducing colour changes and minimising embroidery time



#### Easy access to bobbin

the hoop.



#### Multiple line text input

Allows multiple lines of text to be entered without having to manually reposition



#### Single colour pattern converter

Push one button to embroider a multicoloured design in a single colour.



#### Independent bobbin winder

The built-in independent bobbin winder is quick and easy. Allows you to wind a new bobbin while the machine is embroidering.



#### Free-arm embroidery

Embroider on shirt pockets, sleeves, jeans pockets, etc.



#### 4 Spool thread stand

The VR is equipped with a 4 spool thread stand. Ideal for quick thread changes.



#### Free-motion embroidery kit

Convert the VR into a free-motion embroidery machine for quilting and free-motion sewing.



## LED pointer for perfect needle positioning

The LED pointer makes it easy to see exactly where the needle will drop. Allowing you to position jobs faster and more accurately than ever.



#### **Included embroidery frames:**

- 200 x 200mm (8" x 8") frame
- Compact S Frames ideal for adding embroidery to pockets and sleeves 50 x 50mm (1.97" x 1.97") frame



## Optional accessories -




#### Cap frame

Embroider your caps effortlessly. The embroidery area is a generous 130mm x up to 60mm high.



#### Flat frame


Jackets and other thicker materials are easily embroidered on the flat frame. which measures 200 x 200mm.



#### Round frame kit

The round frame kit includes 3 frames:

- Small 100mm
- Medium 130mm
- Large 160mm



#### Border frame 180 x 100mm

Embroider beautiful continuous designs and borders. Ideal for a wide range of projects from fashion to furnishings. (The usage of the wide table is recommended.)



#### Machine stand

This mobile stand securely holds your VR and provides ample storage for accessories and threads.



#### Cylindrical embroidery kit

Embroider virtually anything that's cylindrical. Cylinder frame 90mm wide and 80mm high. Material should have a minimum of 100mm open diameter.



#### Clamp frame kit

The clamp frame kit is ideal for adding embroidery to shoes, inner jacket pockets, cuffs, gloves and much more.

(Clamp frame size 45 x 24mm.)



#### PE-Design 10 software and PE-Design Plus

Brother's range of embroidery design software offers features to suit all, from beginner to advanced users.









#### **Contact:**



Brother Sewing Machines Europe GmbH UK Branch Shepley Street, Audenshaw, Manchester M34 5JD www.brothersewing.co.uk